



Setting Up Simulations of Failure Scenarios for a Crab Cavity in the Nominal LHC

Bruce Yee Rendon

Acknowledgements: Javier Barranco, Rama Calaga, Rogelio Tomas, Yi-Peng Sun, Frank Zimmermann; EuCARD-AccNet Crab Cavities (CC's) can recover the geometric reduction of luminosity due to a crossing angle

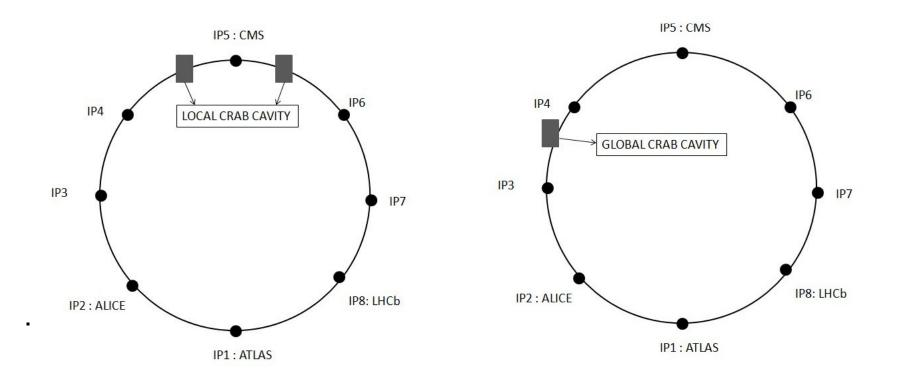
The transverse kick of a crab cavity can be represented as

$$\Delta p_x = -\frac{cqV}{E_s} \sin\left(\phi_s + \frac{\omega_z}{c}\right) \tag{1}$$

where

V denotes the CC voltage of the CC, ϕ_s the synchronous phase, and ω the crab-RF angular frequency

- For the LHC-CC failure scenarios we should consider two different schemes:
- . Local Crab Cavity (LCC)
- . Global Crab Cavity (GCC)



The simplest case is a single GCC. To simulate a crab-RF failure we vary the crab-RF voltage and the crab-RF phase.

The nominal crab voltage is

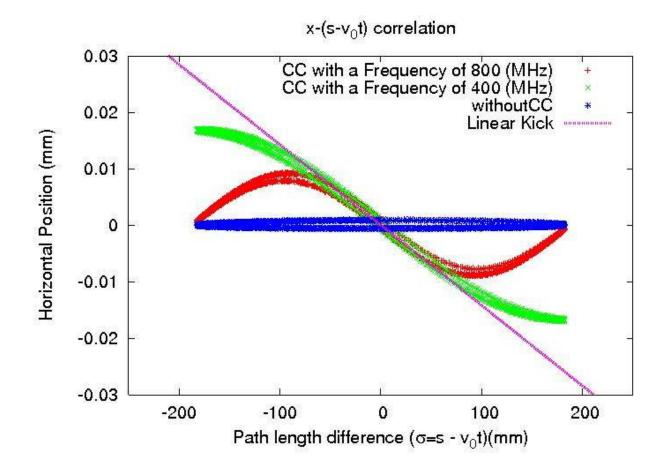
$$V = \frac{cE_s \tan(\frac{\phi}{2})}{q\omega_{\sqrt{\beta^*\beta_{crab}}}} \left| \frac{2\sin(\pi Q_x)}{\cos(\Delta_1 - \pi Q_x)} \right| \qquad (2)$$

where ω CC angular frequency; Δ_1 = the betatron phase difference between the CC and the IP; β_{crab} = the beta function at the CC and β^* = the beta function at the IP.

V= 9.07 MV for the chosen	location in IR4
---------------------------	-----------------

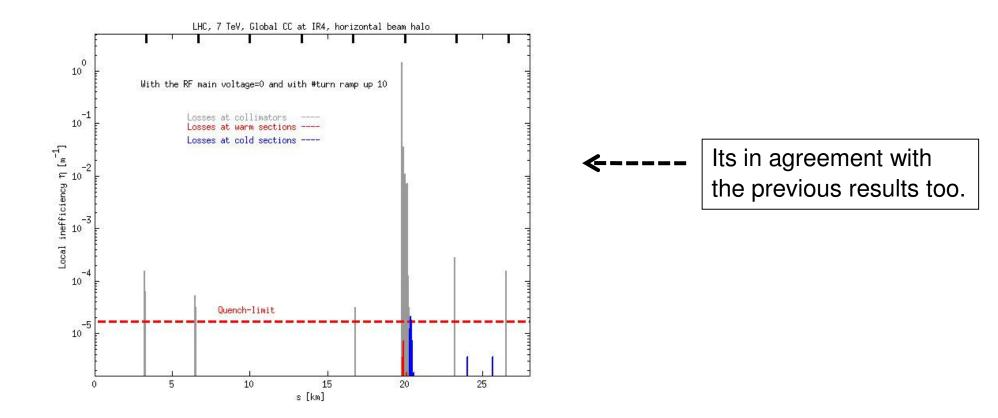
Parameters	Units	Value
Q_x		64.31
β^*	m	0.55
$oldsymbol{eta}_{crab}$	m	255.96
Δ_1	deg	79.46
ϕ	n deg	16.32
ω	MHz	800

Check global crab cavity functioning in Sixtrack.



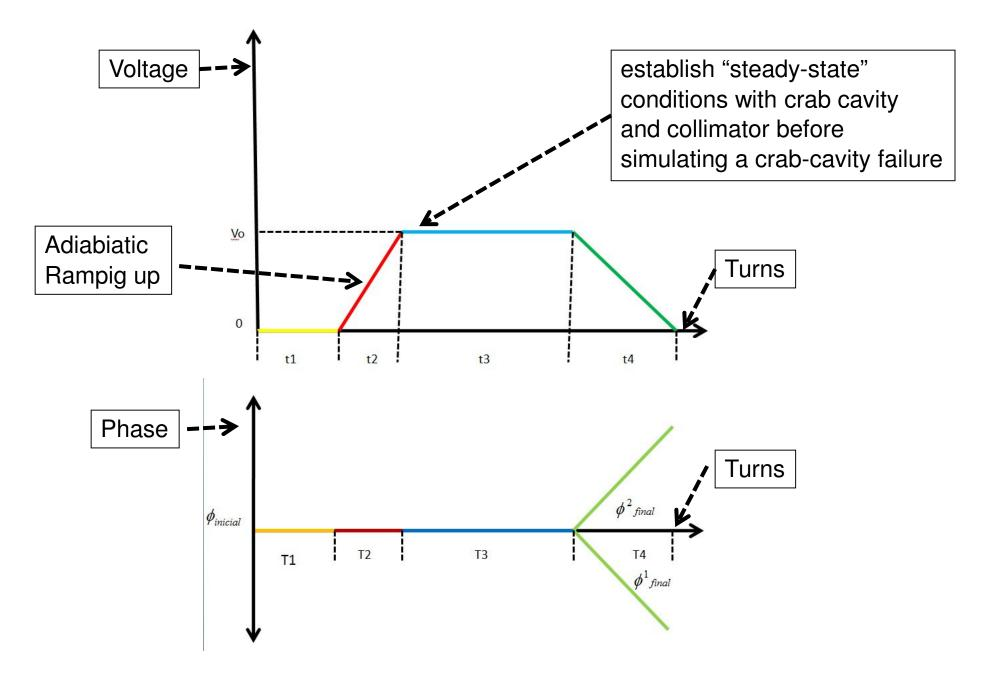
this look OK !

Prior to studying crab failure scenarios, we try to reproduce collimation inefficiency loss maps with crab cavities already performed by Yipeng (PRST-AB). For these tests, typically only a halo close to the primary collimators are tracked.

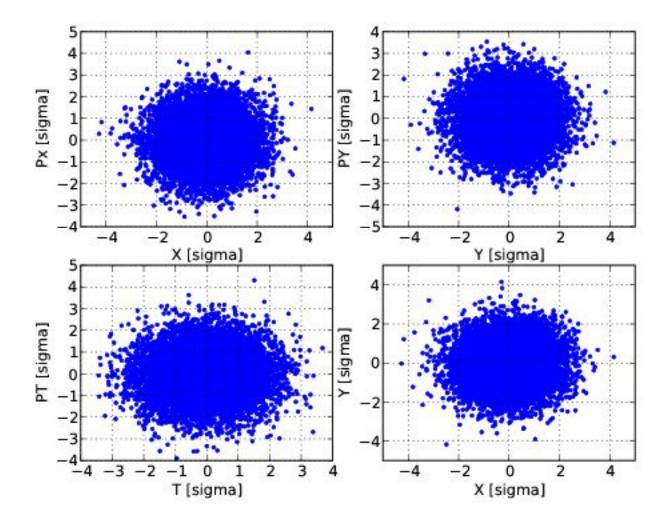


For failure scenarios, we will perform tracking on a full bunch with different distributions.

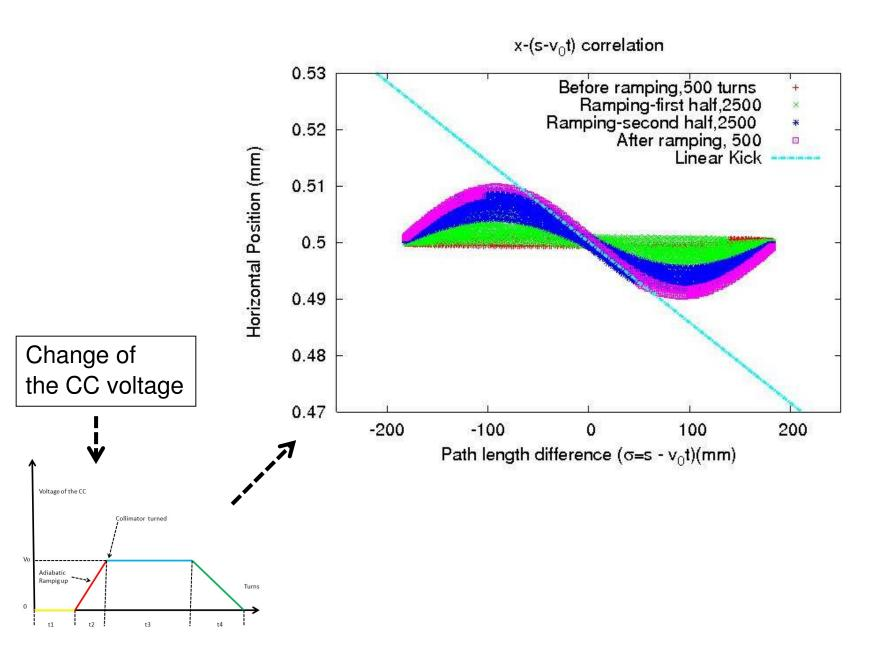
simulation set up for changing CC voltage and phase



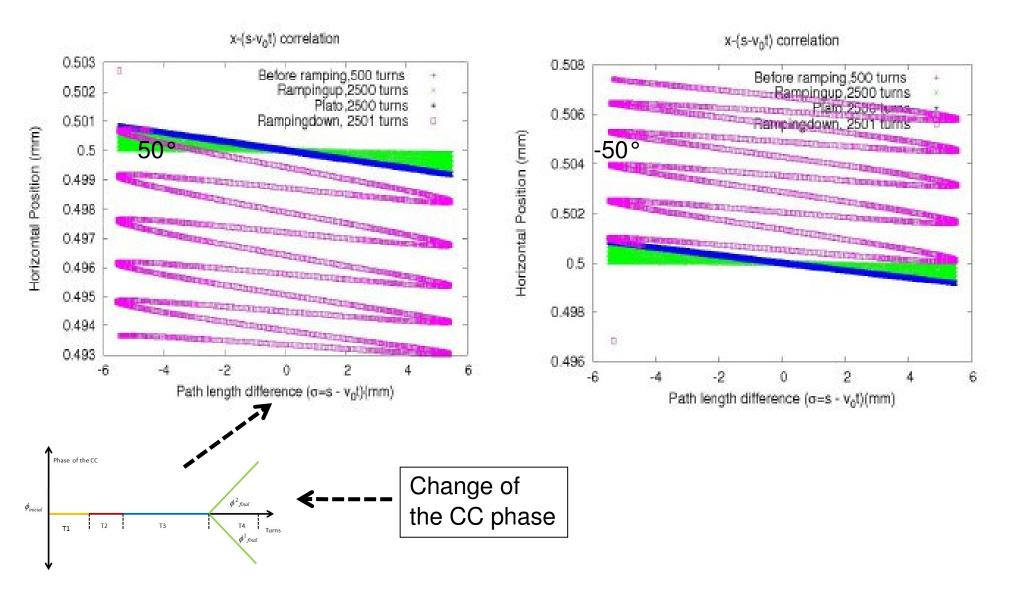
Example of initial particle distribution used as input for Sixtrack



Check of Voltage Ramping



Check of Phase Ramping



A CC phase change steers the beam at the IP as expected

Future work....

- Scan the change of the phase.
- Scan the change in the number of turns of the phase change.
- -The study in an upgrade scenario.
- Implement to the LCC.
- Use the RF signals from KEK'B cavities like input on SixTrack.

Thanks for your attention